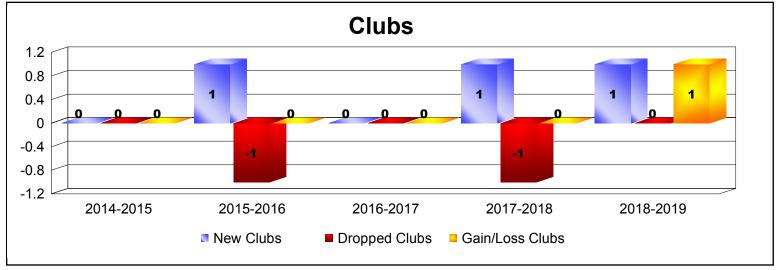
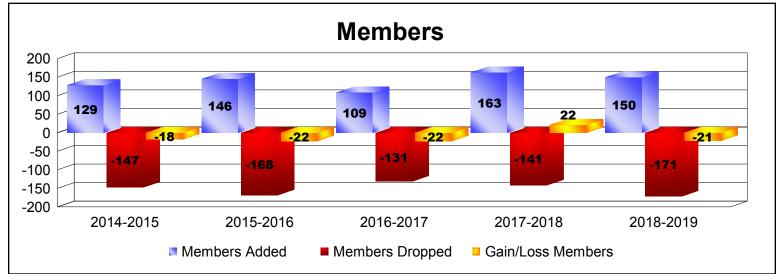
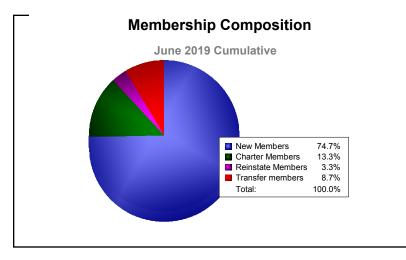
District 103CW

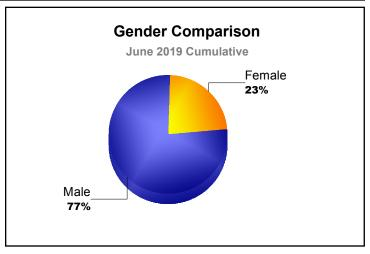
As of June 2019 Cumulative

Year	New Clubs	Dropped Clubs	Gain/ Loss Clubs	New Members	Charter Members	Reinstate Members	Transfer Members	Total Member Added	Total Members Dropped	Gain/ Loss Members
2014-2015	0	0	0	108	0	1	20	129	-147	-18
2015-2016	1	-1	0	111	20	3	12	146	-168	-22
2016-2017	0	0	0	96	0	4	9	109	-131	-22
2017-2018	1	-1	0	119	26	4	14	163	-141	22
2018-2019	1	0	1	112	20	5	13	150	-171	-21
Average	1	0	0	109	13	3	14	139	-152	-12









MBR0065 Page 1 of 1 10/3/2019 3:07:54PM